
The Homes We Build Suggested Lesson Plan

Learning outcomes:

- Understand how an architect works with many other professionals to make homes
- Understand the skills and roles of each professional
- Create thoughts and opinions about a book and formulate them into a review





Time	Task	Materials needed	Curriculum or skill development
5 mins	Introduce the Learning Outcomes and ask the following questions;What do they think the difference is between a house and a home?Who do they think makes a home?		Develop critical thinking and learn the difference between two similar words – house and home.
5 mins	Go through the Glossary sheet with pupils. Get them to repeat each new word and air draw the letters in each word.	Glossary SheetInteractive Whiteboard.	Reading Discussing word meanings, linking new meanings to those already known.
10 mins	Ask pupils to complete the Building People Worksheet.	Building People WorksheetPencils.	Reading Recognising new vocabulary with visual aids.
10 mins	Read a section of 'The Homes We Build' to students. Before beginning, ask pupils to guess what they think the book will include. Try and draw attention to the following things when reading. • The order things are being done • That lots of people are working together • The materials being shown.	• The Homes we Build book.	Comprehension Develop pleasure in reading, motivation to read, vocabulary and understanding by: • listening to and discussing a wide range of poems, stories and non-fiction at a level beyond that at which they can read independently.





Time	Task	Materials needed	Curriculum or skill development
10 mins	Ask pupils the following questions and discuss as a class; • Was this book telling a story or giving information? • What did they learn from it? • What part of the build would they like to do and why? • Is building a home a quick or slow process? • Can men and women both do the work?	• The Homes We Build book.	 Comprehension discussing the significance of the title and events making inferences on the basis of what is being said and done participate in discussion about what is read to them, taking turns and listening to what others say explain clearly their understanding of what is read to them.
5 mins	Ask pupils in pairs to discuss what they liked about the book and what they didn't like about the book. It could be the pictures, the colours, the learning about the different jobs, how it sounded when read.		Spokenarticulate and justify answers, arguments and opinions.





Time	Task	Materials needed	Curriculum or skill development
25 mins	Ask pupils to complete the Review Card for 'The Homes We Build'. You may need to read options as a class and ask them to tick any they agree with. Optional – record students talking about the book for a more detailed review. Ask them to say whether they liked the story, what their favourite bits were, what they didn't like, if they liked the pictures etc.	Review Card Dictaphone/Ipad.	 Writing sequencing sentences to form short narratives re-reading what they have written to check that it makes sense develop their understanding of the concepts by; leaving spaces between words joining words and joining clauses using 'and' beginning to punctuate sentences using a capital letter and a full stop, question mark or exclamation mark. Handwriting sit correctly at a table, holding a pencil comfortably and correctly begin to form lower-case letters in the correct direction, starting and finishing in the right place form capital letters.



The Homes We Build Suggested Lesson Plan



Architecture.com

Time	Task	Materials needed	Curriculum or skill development
15 mins	Ask pupils in pairs to try and put in order the building stages cards. They need to put a number in each square to show the order – 1 = first, 2 = second, 3 = third etc. You can ask them to cut them out if you like and then order them. Discuss their answers and give them the correct order.	 Building Stage Cards – printed out one for each pair Scissors Pencil. 	Use teamwork and memory to recall information provided in the book they studied. Understand sequential order.
5 mins	Put pupils into groups of five. Ask them each to draw a career card from a hat and give each group a buildings sheet.	Building sheet print out (1 per group)Career card sheet for each group.	Waiting patiently and following instructions.
15 mins	Remind pupils of what job each person does. Ask pupils to role play building a house for each of the houses. They need to think about who might do what (based on their career cards). They will need to think about what they might say to each other, who they need to talk to, and what actions they need to act out.		Participate in discussions, presentations, performances, role play/improvisations and debates.
10 mins	Go through the Careers Matching sheet and ask pupils which role they think each person may be best at. You will need to read out what each person says, and help pupils identify key things such as not liking being outside, liking drawing.	Careers Matching Sheet.	Apply critical thinking using deduction and discussion to formulate ideas. Explain thoughts verbally and link an idea to a skill.





Building people worksheet

Can you match the worker to their description?

Architect



Builder



Foreman



Carpenter





Someone who is in charge of safety and tasks worker must do.



Someone who draws what a building will look like.



Someone who makes things from wood.



Someone who makes a building's walls and roofs.





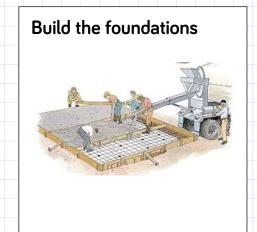
Building stages














Buildings worksheet







Palace



Bungalow



Terrace





Career cards

Architect

Builder

Carpenter

Decorator

Foreman





Careers matching game

Which job do you think the following people might like to do when building a house?

Think about;

- Their likes and dislikes
- What they are good or bad at
- What a person does or needs to be good at in each job

Scaffolder

Builder

Architect

Foreman

Carpenter



"I love being outside and working with lots of people. I don't like sitting still, I would rather be moving around or making something. Which job should I do?"

Ahmed

"I love being the boss! I can do many things at once and can be very loud. I would like to be a superhero and keep everyone safe!"

Padma

"I love art and maths. I want to help people and do things that make the world a better place".

66

Violet

"I am very creative and like making things with my hands. I hate the rain. I am good at following instructions".



Carl

"I like things to be neat and tidy. I love maths, especially angles, and spend a lot of time playing with my lego set".





The Homes We Build glossary


- **Architect** Someone who designs new buildings and draws detailed plans to build from
- Scaffolder Someone who bolts together tubes to make platforms so that workers can reach higher floors
- Foreman This person keeps track of all the jobs happening each day and make sure everyone keeps safe
- **Plumber** A person who puts in pipes needed to carry water in and out of a home for heating, washing, drinking and flushing the toilet
- **Carpenter** Someone who makes things from wood like doors and stairs
- **Electrician** Someone who connects wires so that electricity flows through the home and power things like lights and TVs
- **Foundation** Parts of the building which are stuck into the ground like an anchor to help the building stay straight and support the weight
- **Recycle** Remaking a material into the same material or a different material once it has been used
- **Beam** A long, strong piece of wood or metal used to support the roof or floor of a building





Review card









Review card

What did you think about the book

/	Tick all that you agree with and write why

It was funny	I liked it being read to me
It was easy to understand	It was boring
It was interesting	It was difficult to understand
I wanted to know what happened next	I wanted to read something else
I learnt something new	I didn't like the colours
It had lots of things to spot	I lost interest halfway through
I liked the colours	The pictures didn't make sense
I liked the pictures	





•	
•	
•	
•	
•	



Do you have any other comments about the book?